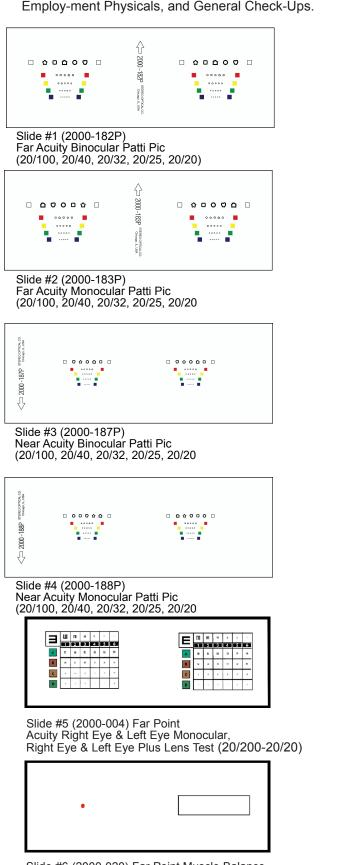
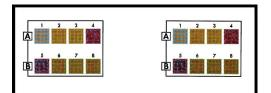
Stereo Optical Patti Pic Slide Package

For the complete vision screening needs from preschool through adult. Ideal for School, Athletic Physicals, Employ-ment Physicals, and General Check-Ups.



Slide #6 (2000-020) Far Point Muscle Balance (Combination Lateral & Vertical Phoria)



Slide #7 (2000-019) Far Point Color Perception (Tumbling "E")

| | 1 |
|--|---|
| | |
| | |

Slide #8 (2000-022) Near Point Muscle Balance (Combination Lateral & Vertical Phoria)

| ZN | RO | | | RO | HK |
|-----------|-----------|--|---|----------|-------------|
| RKS | HNC | | 2 | HNC | ZOD |
| HCDV | SKZO | | 3 | SKZO | RNDS |
| ZROD | NBCH | | 4 | NSCH | VZKN |
| кнве | OZNR | | 5 | OZNR | DNVC |
| * * * ž ¥ | 0 K H 0 B | | 6 | | * * * * * * |
| | | | 7 | | |


Slide #9 (2000-003) Far Point Acuity Right Eye & Left Eye Monocular or Both Eyes Simultaneously (20/200-20/20)



Slide #10 (2000-012) Far Point Lateral Phoria (1 Diopter Increments)



Slide #11 (2000-025) Far Point Vertical Phoria (1/2 Diopter Increments)



Slide #12 (2000-007) Near Point Acuity Right Eye & Left Eye Monocular or Both Eyes Simultaneously (20/100-20/20)

